CLASSE 300EOS



The Evolution Of Smart.



CLASSE 300EOS

THE EVOLUTION OF SMART





Video door entry system



Management with smartphone



Voice contro



Smart Securit



Classe 300EOS is the new 2 wires / Wi-Fi handsfree connected video internal unit with built-in Amazon Alexa voice assistant. Using the Home + Security App, in addition to video door entry calls, it is also possible to manage the devices of the Legrand connected security solutions, creating a simple and fast Smart security system.

CLASSE 300EOS

Change your idea of a video internal unit.





The smart vision of the home.

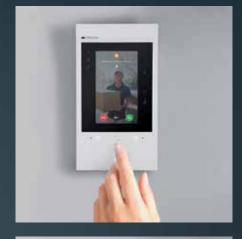
Distinctive design to meet the needs of contemporary living. Vertical and super slim. With its clean and modern design, it gives every type of home an innovative look, and offers a unique user experience.



Vertical display and curved shape: a disruptive and modern design, but also understated.



5" Touch Screen Vertical display for a better view of the caller





Face detection Automatic centring of the subject on the display





Horizontal display Double "tap" the display to view the image in landscape format







Curved shape
The shape of a welcome:
a "welcoming effect" for residents and guests.



Advanced interface.

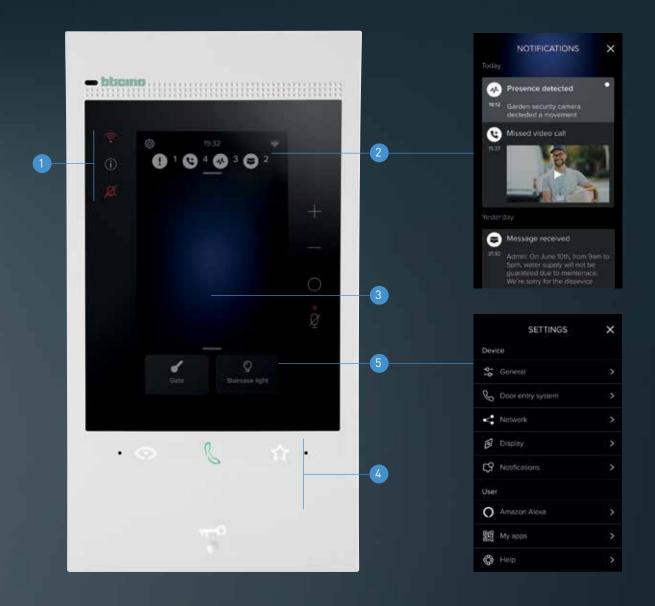


Intuitive use For simple smartphone-like gestures (swipe function)



Quick tips
To guide you and suggest
in a dynamic way

La legrand®





- Wi-Fi connection status
- Presence of notifications
- Ringtone exclusion

Notifications

- Missed callsMessages
- System information

- Suggestion area
 Guided configurations
- System information
- Last notification

- Useful tips

- Door entry functions
 Activate the camera
 Answer the call

 - Favourite functions
 - Activation of the electrical door lock

5 Favourite actions

- 2 quick actions
- Favourite menu

Always aware with the Home + Security App



The best App for a safe home

Alerts and notifications for incoming calls, motion and people detection, event information and door lock management with a simple and intuitive interface.





Answer the calls, activate the electrical door locks, activate the cameras and display the timeline of the events

> Manage up to 20 homes with your single account





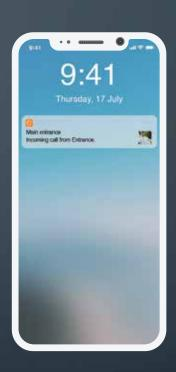
Incoming call Receive notification when someone

See who's calling Answer the call and open the gate for the courier

Check the events Check who called you and if they left you



- Activate the electrical door locksActivate the timed staircase lights
- Call home / Intercom
- Activate the cameras
- Manage the video door entry answering machine










SAFETY

Security enhancement with integration of devices

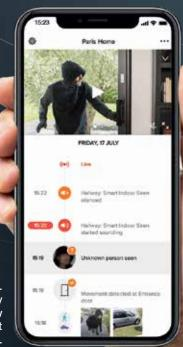
Video door entry system and security. Together.



Main entrance Incoming entrance call.



Secondary entrance and interiors Smart Outdoor Camera and Smart Indoor Camera with face recognition.





A single App with an intuitive home page. It allows you to answer video door entry calls, activate the door lock and view images from smart outdoor and indoor cameras.





Professional opportunity: offer your services as an installer of simple smart security systems.

Business opportunities: access to a catalogue of smart and easy-to-install security devices.





Home + Security The best App for a safe home.

Solutions for a smart protection of your Home: Security Indoor & Outdoor Cameras.

Leave your home without worries.

Legrand connected security solutions natively integrated in the Home + Security App



Smart Outdoor Camera



Smart Indoor Camera





The first video internal unit with built-in Alexa

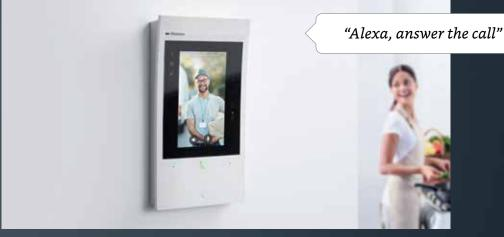
Enjoy the full Alexa experience

interacting with all its functions, such as:
Custom routines - Play Music - Smart Home
To set the clock alarms - Memos and
video door entry functions.



Add any compatible "works with Alexa" devices, to offer your customers an increasingly Smart home.







NOTE: Alexa is not available in all languages and Countries. Alexa features and functionality may vary by location.



2 wires standard installation

Wall mounted installation using the bracket supplied with no need of masonry works. Built-in Wi-Fi connectivity and same installation rules as for the 2 wires video internal units.





No changes to your working habits.

Same installation rules as for the 2 wires video internal units.

Forget complex installations and configurations of Ethernet networks, and continue to enjoy the **simplicity of 2 wires solutions.** Everything stays the same thanks to the Wi-Fi technology integrated in the video internal unit.



Simple and intuitive configuration

The configuration requires no IT skills.

You must only configure the classic 2 WIRES system parameters (entrance panel and internal unit SCS addresses, etc.). Your customer manages all the configurations of the Wi-Fi network and the App independently and intuitively. If necessary one can follow the information on the video door entry display and inside the Home + Security App menu.





Installation, connection of the two BUS wires, configuration of the main system parameters: job done!

Immediate and simple to associate

After the App download, a guided procedure allows the association between smartphone and Classe 300EOS.





A few simple guided steps to complete the association of the App with the video internal unit



After downloading the H+S App to your smartphone from the store or using the QR code on the video internal unit, simply select «START CONFIGURATION».



Select the Classe 300EOS device in the H+S App menu.

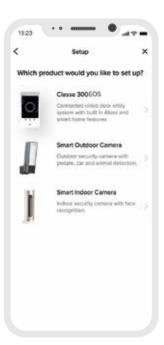


The video internal unit has a QR Code, which can simply be framed in the H+S App to complete the association within the same Wi-Fi network.

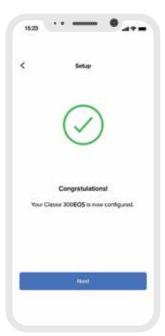


After the association, the device is configured and ready for use.











The connection to the dedicated Cloud totally and safely automates the configuration on the home network (you do NOT need to configure your router). The video internal unit transfers all the configuration of the 2 WIRES video door entry system (cameras, door locks, activations etc.) to the App. From Smartphone, using the App, you can always display the mobile devices associated to it and decide which to disconnect or cancel at any time.

Suitable for all home environments



FOR THE VILLA OR FOR ONE&TWO-FAMILY CONTEXT

The easiest way to make your home safer.



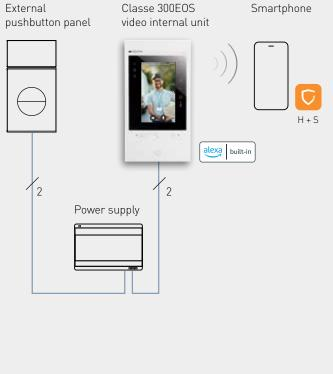
INSTALLER INFO

Built-in connectivity for constant connection with the home.

Complete the system with Legrand connected security solutions: outdoor and indoor cameras, for a simple, smart and complete protection of the home.

One single App (Home + Security) for the video door entry functions and the security of the home.

No extra work for the installer; easier to use for the end user.







FOR APARTMENT BLOCK OR MULTI-FAMILY CONTEXT

Install, configure and activate the system on location. All that your customer will then need to do, is to associate the H + S App to the system using their smartphone.



REAL ESTATE AND INSTALLER INFO

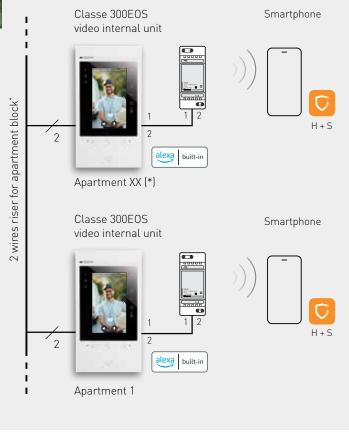
Alexa ready apartments, for a first level Smart Home.

Preparation of the single apartment system for future expansions using Legrand connected security solutions. Leaving to the end user the freedom to customize their home even at a later date.

One single App (Home + Security) for the video door entry functions and the security of the home.

Flexible solution, suitable for every context and adaptable to every customer.

Warning: in multi-family systems (apartment blocks) you need the extra power supply of the CLASSE 300EOS video internal unit (install 1 extra power supply 346020 for each Classe 300EOS).

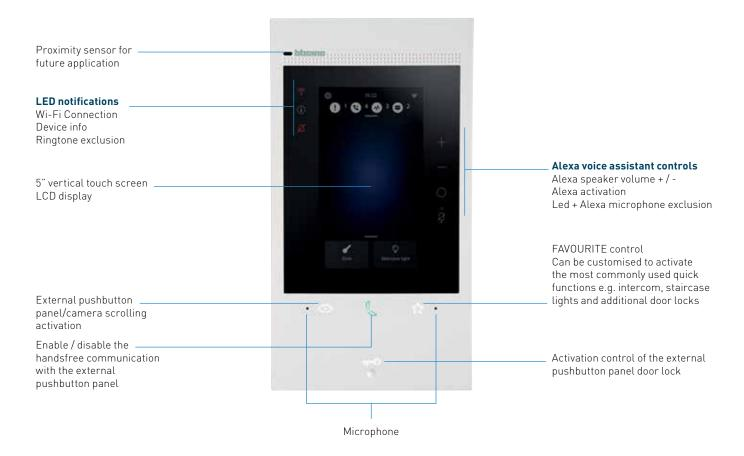


NOTE: for the sizing of multi-family systems refer to the General Installation Standards of the 2 Wires System Technical Guide.

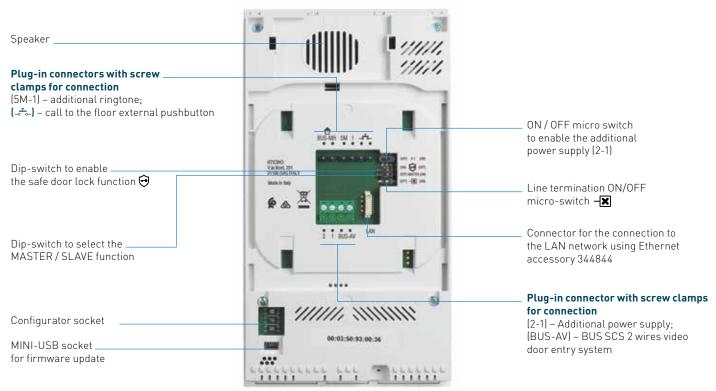
*Users can have only one Classe 3000S configured as smart home touch screen.

Classe 300EOS

Front view



Back view





Features and functions



344842

MAIN FEATURES				
√	5" vertical touch screen colour LCD display			
√	Handsfree communication			
V	White finish			
V	Wall mounted installation using the supplied bracket			
V	Available in Kit - 363915			

AVAILABLE FUNCTIONS FROM VIDEO INTERNAL UNIT			
V	Activation of the electrical door lock		
√	Staircase light activation		
	Entrance panel/scrolling activation		
V	Intercom		
√	Floor call		
√	Professional Studio (Office)		
√	Video door entry answering machine		
	Master / Slave		
	Safe door lock		
√	Wi-Fi connectivity		
	Built-in Alexa voice assistant		
√	Notification management		
√	Quick link - Favourite / most used functions		
	Favourite control		
√	6 available ringtones		



AVAILABLE FUNCTIONS FROM HOME + SECURITY APP			
	Answer a video door entry system call		
V	Activation of the electrical door lock		
V	Entrance panel/scrolling activation		
V	Staircase light activation		
V	Activation and monitoring of the smart Legrand's Connected cameras		
V	Video door entry answering machine		
√	Intercom call from smartphone to video internal unit		
V	History of the events		

Classe 300FOS

Catalogue









346020

344844

344842

CLASSE 300EOS Item

CONNECTED VIDEO INTERNAL UNIT

344842

built-in Amazon Alexa voice assistant, 5" vertical touch screen LCD display and video door entry answering machine. It has a physical key for door lock release and capacitive keys for the control of the main video door entry functions: handsfree communication, entrance panel activation / camera scrolling and Favourite key (can be configured to activate the quick actions most frequently used - e.g. additional door locks, staircase light control, intercom). There are notification LEDs for: Wi-Fi network connection status, info / notifications and call exclusion. It is possible to easily interact with the built-in Alexa voice assistant, either using the dedicated capacitive keys or with your voice, and activate several functions, such as the video door entry functions, Smart Home, scenarios, reminders etc. Using the touch display, it is possible to access the notification list, as well as your favourite door entry, security and Smart Home controls (if any). Possibility of voice communication with the switchboard - if present in the system - after a specific call. The device must be configured by physically connecting the configurators, or using the menu, which will give better possibilities of customisation of associated functions and texts. Thanks to the Wi-Fi connection, you can associate the

video internal unit to the Home + Security App (available for Android and iOS). The App allows to use the main video internal unit functions (receiving calls, door lock release, display of the event timeline and activation of the entrance panel/camera cycling). Through the Home + Security App, it is also possible to manage the products of the Legrand connected security solutions (outdoor and indoor cameras). This allows you to quickly and easily create a Smart security system. Wall mounted installation using the supplied bracket Possibility of Wi-Fi connection or using RJ45 ethernet cable with the dedicated accessory 344844.

2 wires/Wi-Fi handsfree connected video internal unit with

ETHERNET ACCESSORY Item

344844 Accessory cable for the wired connection of the Classe 300EOS video internal unit using an RJ45 Ethernet cable. To be purchased separately.

2 DIN ADDITIONAL POWER SUPPLY Item

346020 Additional 2 DIN power supply to be used to supply the connected CLASSE 300EOS video internal unit (344842) locally, when required.





KIT





363915

Linea 3000 external pushbutton panel with RFID door lock release key card set



Classe 300E0S



KIT LINEA 3000/CLASSE 300EOS Item

363915

One-family handsfree kit with Classe 300EOS handsfree connected video internal unit and LINEA 3000 pushbutton panel in black finish. 2 wires/Wi-Fi handsfree connected video internal unit with built-in Amazon Alexa voice assistant, 5" vertical touch screen LCD display and video door entry answering machine. It is possible to easily interact with the built-in Alexa voice assistant, either using the dedicated capacitive keys or with your voice, and activate several functions, such as the video door entry functions, Smart Home, scenarios, reminders etc. Thanks to the Wi-Fi connectivity, you can associate the video internal unit to the Home + Security App (available for Android and iOS). The App allows to use the main video internal unit functions (receiving calls, door lock release, display of the event timeline and activation of the entrance panel/camera cycling). With the Home + Security App, it is also possible to manage the products of the Legrand connected security solutions (outdoor and indoor cameras). This allows you to quickly and easily create a Smart security system.

LINEA 3000 pushbutton panel with black finish zamak front cover, wide angle colour camera and proximity reader and with a kit of coloured key cards and two clear discs for door lock release. Can be wall or flush installed with specific accessories: (350020) flush mounted box and (343063) flush mounted accessory - to be purchased separately. Can be fitted with rainshield (343053) - to be purchased separately. The pushbutton panel has a protection index IP54- protection index against mechanical impact IK10.

Item	KIT COMPOSITION	Quantity
343093	LINEA 3000 pushbutton panel	1
344842	CLASSE 300EOS video internal unit	1
346050	6 DIN SCS power supply	1
346250	Door lock relay accessory	1
348260	Set of coloured door lock release key cards	1
348261	Set of door lock release clear discs	1



Safety devices Catalogue



Home + Security App





NSC01-P

Item SMART OUTDOOR CAMERA

NOC01-P2

Smart outdoor safety camera with detection of people, animals and vehicles.
Aluminium single monobloc construction.
Ultra-resistant glass and plastic, protection against UV rays.
Video sensor: 4MP. Resolution: Full HD 1080 p.
Coding: H.264. Long-range detection: up to 20 m. Field of view: 100°. 8x digital zoon for videos. Video live microphone.
LED spotlight: 12 W, variable intensity.
Infrared night vision: 15 m.
Encryption protected access to the smartphone using the Home + Security App.
Weather resistant: designed for outdoor use (HZO protection).

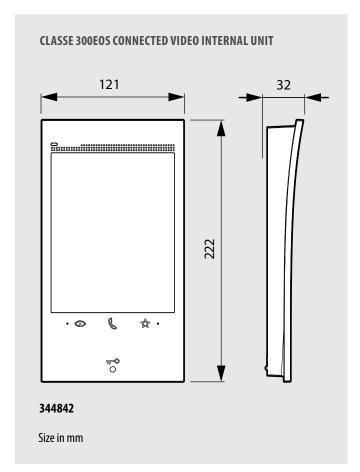
Item SMART INDOOR CAMERA

NSC01-P

Smart indoor safety camera with people detection consisting of an aluminium monobloc unit.
Video sensor: 4MP. 130° panoramic view for a wider coverage.
High quality video with Full HD 1080 p viewing.
Guaranteed day and night protection with infrared vision, for comfortable viewing even in total darkness.
Recording only in case of intrusion, in respect of the privacy of the family. Encryption protected access to the smartphone using the Home + Security App.
Declaration of conformity and FCC declarations.
Open-source compatibility.
It has to be connected to an electric socket with the supplied AC adapter.



Dimensional data





Classe 300EOS

Legal notes

To use the video door entry call repeat service on a smartphone, the customer must acquire the technical equipment which allows access to the Internet, on the basis of an agreement made by the customer himself with an ISP (Internet Service Provider). Legrand plays no part in this. The customer must install the Home + Security App on his smartphone so that he can use some services which Legrand supplies as extras to the normal basic functions of the Classe 300EOS video internal unit. The services offered by means of the App require being able to interact with Classe 300EOS remotely and through the Internet. In these cases, the integration and good working between the video internal unit and App may depend on:

a) quality of the Wi-Fi signal;

- b) type of access contract to the home internet;
- c) type of data contract on the smartphone

When one of these 3 elements does not conform with the specifications required for product operation, Legrand accepts no responsibility for any faults. The product supports a VoIP streaming system. You must therefore check with your smartphone contract – data network – that it does not block it. We should also like to inform you that the service provided by Legrand – remote use via App – involves the use of data. The cost linked to data usage depends on the type of contract which the customer has with his ISP (Internet Service Provider) and is solely the customer's responsibility.











Head offices

 61 & 62, 6th Floor, Kalpataru Square, Kondivita Road, Off Andheri-Kurla Road, Andheri (E), MUMBAI – 400 059.

Tel: (022) 3041 6200 Fax: (022) 3041 6201 Website: www.legrand.co.in

Regional sales offices

- A-25, Mohan Co-operative Industrial Estate, Mathura Road, NEW DELHI - 110 044.
 Tel: (011) 3990 2200 NOVAL
- Bhakta Towers, 2nd & 3rd Floor, Plot No. KB 22, Sector-III, Saltlake, KOLKATA – 700 098. Tel: [033] 4021 3535
- C/203, Corporate Avenue, Atul Projects, Near Mirador Hotel, Chakala, Andheri Ghatkopar Link Road, Andheri – East, MUMBAI – 400 099. Tel: (022) 6230 1000 NOVAI
- Ferozes Manor, Situated at 58 Hospital Road, Shivaji Nagar, BANGALORE – 560 001.
 Tel: (080) 80682 20000 NOW
- 205-208, 2nd Floor, Block II, White House, Kundan Bagh, Begumpet, HYDERABAD – 500 016.
 Tel: (040) 4567 1717

Branch offices

- Unit no.203, Tower B Bestech Business Towers, Sector 66, Mohali, Chandigarh - 160 017.
 Tele: (0172) 5019 008 NOME
- BLDG No-128, Mansarovar Link Road, Gopalpura Bypass, Mohan Nagar, Near Ridhi Sidhi Flyover Jaipur - 302018 Tel: 0141-2208665
- 209-A, 2nd Floor, Cyber Heights, Opp. Indira Gandhi Pratishthan, Vibhuti Khand, Gomti Nagar, LUCKNOW - 226 010. Tel: [0522] 431 9316 NOW
- 202 & 203, 2nd Floor, Sunrise, Forum 100, Burdwan Compound, Lalpur, RANCHI - 834 001.
- 11. A 101-102, Mondeal Heights, Besides Novotel Hotel, Sarkhej Gandhinagar Highway (S G Highway), AHMEDABAD – 380 015. Tel: (079) 6134 0555 NOWAL
- 12. 8TH Floor, Pinnacle Park Avenue Opposite Law College, Law College Road Next To German Bakery, Shivaji Nagar Pune - 411004. Tel: (020) 6729 5601 / 600 NOWAL
- 13. Plot No.95, II Floor, Shreyash Heights, VIP Road, Ramdaspeth, NAGPUR 440 010.
 Tel: [0712] 2440 900
- 14. 10 B, (10th Floor), Prestige Center Court, Office Block Vijaya Forum Mall, #183, N.S.K. Salai, Vadapalani CHENNAI 600 026. Tel: (044) 6612 2800 NOVAL
- 15. J. B. Manjooran Estate, Door No 50/1107A9, 3rd Floor, Bye Pass Junction, Edappally, COCHIN – 682 024. Tel: (0484) 6604 700 NOVAL
- B-5, 1st Floor, Thirumalai Towers, 723, Avanashi Road,
 COIMBATORE – 641 018.
 Tel: [0422] 668 3200
- **17.** 204-205, Megapolis Square, 579, M G Road, **INDORE** 452 001. Tel : [0731] 4999 891

- 18. MF-2, Datta's Lords House, Jammi Chettu Street, Mogalrajapuram, VIJAYAWADA – 520 010. Tel: (0866) 248 2393/6393
- Plot No. 359, Saheed Nagar, 2nd Floor,
 BHUBANESWAR - 751 007.
 Tel: [0674] 254 0623
- Unit 1 & 2, Vijay Park, Main Chakrata Road, DEHRADUN- 248 001. Uttarakhand. Tel: (0135) 661 6100
- 21. House No. 97, Ground Floor, Rajgarh Main Road, Opp. City Heart Nursing Home, GUWAHATI – 781 007.

Area offices

- 22. Cabin No. 9, Second Floor, Madhok Trade Centre, Madhok Complex, Ferozpur Road, LUDHIANA – 141 001. Tel: (0161) 277 0301
- 23. 94, Udham Singh Sarani, Ground Floor, Ashrampara, SILIGURI – 734 001. Tel: (353) 264 1067
- 24. A-207, Universal Business Center, Near Madhuvan circle, L.P. Savani Road, Adajan, SURAT - 395 009. NOWAL
- 25. Aparna Towers, 1st Floor, 2/3, Bypass Road, MADURAI – 625 010. Telefax: (0452) 230 8414
- 43-9-205 3rd floor, plot no 10 Subbalakshmi Nagar oppsite more super market Visakhapatnam -530026.

Tel: (0891) 273 5652 / 2739363

Technical assistance from Legrand

Telephonic technical assistance for selection of products, technical information, guidance, wiring diagrams and estimation is now made available to you at each Regional Office. Contact the Technical Officer of Legrand at the following telephone numbers

New Delhi : Tel.: (011) 2699 0028, 3990 2200
Kolkata : Tel.: (033) 4021 3535 / 36
Mumbai : Tel.: (022) 6230 1000
Chennai : Tel.: (044) 6612 2800
Hyderabad : Tel.: (040) 4567 1717

For other places, contact the nearest Regional / Branch / Area offices

